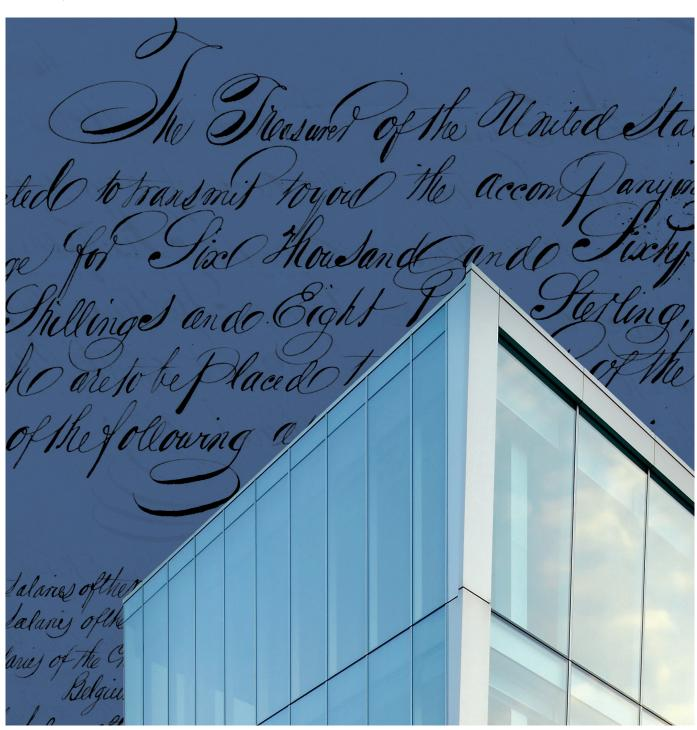
Market Perspective



Absent negatives | Re-emerging markets?

Issue 93 | May 2017





Foreword

Politics remains the big talking point in markets. In recent weeks investors' concerns should have faded a little further.

Again, it is not so much a case of positive news, perhaps, as an absence of potential disruption.

It has been confirmed that France is not about to reject the euro and turn its back on the possibility of liberal economic reform.

The probability of Chancellor Merkel remaining in office this autumn still seems to be rising.

The risks associated with the new US administration continue to look less urgent as it confronts the 'complicated' reality of governing.

Geopolitical flashpoints remain, and a snap UK election has been added to the diary. But our belief that the political backdrop is less unsettling than feared, and less potentially hostile to business, has been reinforced.

Meanwhile, the current business cycle seems still to be alive and well. The US and UK are not as fragile as recent GDP data suggest; the eurozone is gathering momentum; and China continues to defy predictions of a debt-burdened "hard landing".

If anything, the most unsettling thing we've heard on the economic front of late is the news that the International Monetary Fund (IMF) sees "spring in the air" for the global economy. IMF forecasts are not noted for their optimism – or accuracy.

As we have written often recently, a setback for markets feels overdue. Some gauges of financial volatility have been flirting with record lows.

However, low volatility need not signal investor complacency, and we think the financial climate, if not the weather, can remain benign. Our main concern remains an eventual revival in inflation, not economic weakness. We'd use a setback to build, or add to, positions in growth-related investments.

Kevin Gardiner

Global Investment Strategist Rothschild Wealth Management

Kin bodrer



Cover image:
Foreground: Our office at New
Court, London
Background: A letter to Nathan
Mayer Rothschild from the
American Treasury Department,
21st November 1834 concerning
general business transactions.
Courtesy of The Rothschild
Archive.

© 2017 Rothschild Wealth Management Publication date: May 2017. Values: all data as at 30th April 2017. Sources of charts and tables: Rothschild & Co and Bloomberg unless otherwise stated.

Absent negatives

Good enough for now

Safer politics, stable economics

Populism won in France after all – just not the strain that the pundits warned us about.

We won't know for weeks or months if French liberalisation is really on the cards. But if it is, and President Macron combines with a relected Chancellor Merkel this autumn in a re-energised EU, then a year that began with political risks tilted towards disruption may yet end with unexpected upside.

President Trump continues to compromise with reality. Reportedly, the US will now not leave NAFTA; neither Mexico nor US taxpayers seem keen to pay for the wall; and trade negotiations with China remain constructive (influenced doubtless by the Realpolitik of dealing with North Korea).

His downscaled tax plans do have a good chance of reaching the statute books, but not fully, and not quickly. A 2018 fiscal stimulus might not be priced in: markets have been climbing the proverbial wall of worry, not being "irrationally exuberant".

In the UK, if we count the 2014 Scottish referendum as having nationwide implications, the electorate now faces a fourth important vote in as many years. Add the electoral reform vote in 2011, and the 2010 general election, and there have only been two years in the last eight in which voters' views have not been solicited.

It sounds churlish to talk of electoral fatigue. The right to vote is precious. But UK tradition distinguishes between representative and delegatory democracy, and too much of the latter can be damaging.

A little-remembered 1970 satire, "The Rise and Rise of Michael Rimmer", portrayed the country grinding to a halt as a referendum-wielding populist politician consulted voters (by post) on everything. An equally obscure theory in economics, Arrow's 'Impossibility Theorem', shows mathematically why this could happen.

The point being that the winning party on 8th June may have an implicit mandate to "just get on with things". Political stability, not a specific form of secession from the EU (which the UK government may not be able to deliver in any case), may be the relevant outcome from an investment viewpoint.

As political risk has perhaps become less daunting, the global economy has indeed been getting on with things – growing steadily.

That may not be obvious from disappointing US and UK GDP data, but these may be erratic: it would not be the first time they have misled in this cycle. Eurozone GDP has been stronger, and fits more neatly with labour market and survey data that remain relatively upbeat on both sides of the Atlantic.

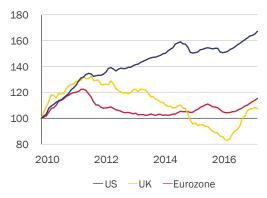
It looks as if peak "globalisation backlash" may have coincided with trough growth in world trade. Global exports seem to be rebounding from their spell in the doldrums. The rebound doesn't need to be dramatic for investors to gradually realise that (again) their worst fears – rising protectionism, stagnating profits and living standards – may have been overstated.

Corporate profits are responding as we'd thought they could (figure 1). Europe may have most upside from here because of the bigger hits taken recently from banking difficulties (in continental Europe) and from oil and mining (in the UK).

The US expansion is poised next month to enter its ninth year. But the excesses that might herald the next recession still seem to be missing. Instead of borrowing recklessly, consumers are still supplying liquidity to the wider economy. Visible froth – for example, in US (and UK) auto financing – does not seem big enough, or close enough to bank balance sheets, to cause systemic risk.

Figure 1: Corporate earnings are growing again

Consensus estimates of year-ahead earnings (indices, local currencies)



Source: MSCI, Bloomberg, Rothschild & Co

Similarly, the Chinese economy – many pundits' nomination for the-most-likely-to-trigger-the-next-crisis award – continues neither to hard nor soft land, but instead to cruise at some altitude.

China faces unresolved banking (and shadow banking) issues, and credit growth remains too fast for comfort. But it has no net international debt, and the people on the bridge of this economic supertanker have more levers to pull than most. Its structural growth is (only) one of the reasons for our positive view on emerging Asia (see next article).

Our main concern remains groupthink at the major central banks, and the longer-term threat it poses to price stability. Economists are again urging them to raise their inflation targets, an experiment that – like the mooted 'helicopter money' – would likely end in tears. Inflation, if re-awakened, would surely prove much less friendly than they expect. But for the time being, it seems still to be slumbering more soundly than we'd have guessed a year or two back.

Investment conclusions

Again, there has been much discussion among our investment team, but no change in view.

As noted, a workable majority for a liberalising government in France, and/or significant US tax cuts, may not be priced in to markets, and could offer more headroom for markets. But even without them, stocks remain our preferred asset.

Some wariness is warranted. There has not been a significant market setback now for more than a year, and the US expansion is mature: the tactical and cyclical clocks are ticking. Monetary normalisation may yet pick up speed.

Statistically, the summer months have been less good for investing (as in "sell in May...").

Nonetheless, we take a long-term view, and think that the investment climate – growth with modest inflation risk – remains temperate.

- We do not see stocks as troublingly expensive.
 They are still the most likely asset to deliver inflation-beating returns. Restructuring portfolios in an attempt to avoid a setback could leave us stranded if markets rally.
- Most government bonds do look expensive: yields remain below likely inflation rates.
 We still prefer high-quality corporate bonds (credit), but they are also unlikely to deliver positive real returns. We view bonds and cash as portfolio insurance.
- We continue to favour relatively low duration bonds. In US dollar portfolios, we are more positive on inflation-indexed bonds, and less on speculative grade credit. UK index-linked gilts are still pricing in more imported inflation than has yet shown up.
- Our top-down regional conviction on stocks remains low, though we prefer them to bonds in most places. We are most positive on Europe ex-UK and emerging Asia; least on the UK. We still prefer a mix of cyclical and secular growth to more defensive bond-like sectors.
- Positive change in France might yet overturn our residual skepticism on the euro. We still think the pound over-reacted to the referendum result – even if Brexit turns difficult. With low conviction, on a one-year view we still rank the big currencies, from most to least attractive, as sterling, dollar, franc, yen, euro and yuan.

Re-emerging markets?

Cyclical and structural appeal

Emerging markets (EMs) have regained short-term leadership in global markets in the last year or so, and seem an obvious and compelling place in which to look for longer-term investment opportunities too. Emerging economies contain most of the world's population, and will eventually contain most of its economy and capital markets, as liberalisation spreads and living standards converge. Many governments have made big improvements to their fiscal and monetary policy frameworks: they have low levels of public debt, increasingly independent central banks and in some cases significant foreign exchange reserves.

Emerging assets remain a relatively high-risk investment. It would be a brave – or foolhardy – investor who assumed that crises (Mexico (1994), Asia (1997), Russia (1998), Brazil (many), for example) and hype (such as the BRIC and commodity exporting fads in the noughties) are confined to the past. Private sector borrowing can still give rise to concern – particularly when in hard currencies.

But relative vulnerability at least may have been reduced. And we were reminded in 2000 and 2007/8 that the developed world is hardly immune from fads and crises. Our primary focus on wealth preservation means we'd be unlikely to recommend a majority holding in emerging assets until they have indeed more fully emerged, but our portfolio managers are openminded about seeking opportunities there today.

What's in a name?

EM investing was popularised in the modern investment world in the 1980s and early 1990s, with the best-known dedicated fund dating from 1989. There are many different classifications of EMs and economies, but at its simplest level the term refers to countries that are – or recently have been – relatively poor, with potential to catch up.

Stock and bond market index compilers such as MSCI, Bloomberg and JP Morgan operate rule-based definitions based on size, liquidity, creditworthiness and accessibility, but those rules differ in detail.

Countries' living standards vary tremendously within, as well as across, the variously defined emerging and developed blocs, as figure 2 reminds us. Indonesia (a still-poor commodity exporter), South Korea (a wealthy, technologically advanced country), India and China are all in "Asia", but otherwise have little in common. The more fashionable 'BRIC' quartet is Brazil, Russia, India and China.

There have been suggestions of a new approach to classifying the bloc according to key economic

components, but a consistent methodology has yet to be adopted and is likely to remain elusive. And lurking below the radar screen for most private investors are the smaller, poorer, highly illiquid and even more volatile "frontier" markets such as Nigeria and Vietnam.

Historical performance

The natural focus for private investors currently is the emerging stock (as opposed to bond) markets, which represent the most direct play on the open-ended growth that gives EM investing its intuitive appeal.

Emerging stock markets' progress has not been a straight line. Investing fashions ebb and flow, and the pace of economic development is rarely smooth.

Taking the last 20 years, and viewing results in dollars in order to take into account the additional volatility of emerging currencies, the widely followed MSCI index of emerging stocks has in fact lagged developed markets on average by 0.6% per annum (figures 3 to 5). It has done so moreover with greater volatility and larger drawdowns (short-term losses).

As the chart makes clear, however, there have been lengthy sub-periods during which emerging stocks have significantly outperformed – most notably from late 1998 to late 2010, by an average 5.5% per annum.

GDP (current USD) Key Brazil China \$2 tn \$4 tn \$6 tn \$8 tn \$10 tn \$12 tn \$14 tn \$16 tn \$18 tn \$20 tn Germany GDP per capita (PPP) India South Korea \$10,000 \$20,000 \$30,000 \$40,000 \$50,000 \$60,000 Mexico Government debt/GDP (%) Russia Taiwan 120% 100% 80% 60% 40% 20% 0% Turkey UK Composite indicators of economic openness: selected countries, average rankings (1=best) HS 140 120 100 80 60 40 20 0

Figure 2: Selected emerging and developed markets: background data

Source: IMF, World Bank, Heritage Foundation, IBRD, World Economic Forum, Rothschild & Co

Currently, despite the last year's rebound, EMs do not look expensive, having previously underperformed between late 2010 and early 2016. We think the chances of longer-term outperformance are relatively high.

No guarantees

The appeal of EMs is their stronger economic and profits growth as they catch up with the developed world. Companies doing business there are not confined to those that are quoted on the local exchanges: many developed world companies have their fastest-growing operations in the emerging world, and offer an effective way of adding emerging exposure to portfolios.

Faster economic growth is not a guarantee of a successful investment outcome, as was seen in figures 3 to 5.

In China, for example, the profits of companies quoted in the MSCI index have for more than two decades lagged what might have been expected from China's faster GDP growth, and the index has underperformed the US market. We think this will change as the government interferes less in the economy – by refraining from telling companies where to invest, how to control product prices and so on.

Not all of the growing companies domiciled in EMs are easily accessible by international investors to begin with – most visibly China

Figure 3: Stock market performance

Total return, USD

	Year to date	10-year ann'd	•	Volatility	Maximum drawdown
Developed markets	8.2%	4.6%	6.5%	15%	-53.6%
Emerging markets	13.9%	2.8%	5.9%	24%	-61.4%

Source: MSCI, Bloomberg, Rothschild & Co

and India. China's onshore markets are slowly opening up, but have so far been excluded from the main international indices. In terms of market capitalisation, they are as large again as the MSCI Emerging Market Index in total, and have performed significantly more strongly than the much smaller MSCI China component (though with even more volatility).

As with the developed bloc, investors can use passive funds (tracker funds or ETFs) to access EMs. EMs' greater volatility, however, and less heavily researched nature, suggests more room for active managers to add value than in some of the larger, more technically "efficient", Western markets.

Asia preferred

The emerging bloc is very diverse, but some regions – Latin America, Eastern Europe (that is, Russia) and Africa – are overly reliant on commodities, have less robust domestic growth and worse governance. We favour Asia.

As noted, Asia's diversity does include some commodity producers – but the massive region offers by far the biggest spread of opportunities, has the least difficult governance, and the strongest economies. It includes in particular two of the most fully emerged EMs, South Korea and Taiwan, which offer high value-added branded products and significant gearing to reviving world trade.

Rising US interest rates and a strong dollar can hit the Asian markets, and our underlying keenness cooled in 2015/16. Currently, however, we think it can perform both structurally and cyclically – particularly if investors are worrying a little too much about protectionist policies and a "hard landing" in China.

Figure 4: Cumulative stock market returns

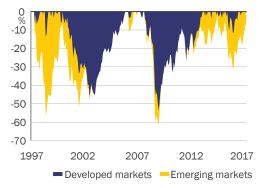
Total return, USD



Source: MSCI, Bloomberg, Rothschild & Co

Figure 5: Stock market drawdowns

Peak-to-trough losses



Source: MSCI, Bloomberg, Rothschild & Co

Economy and markets: background

Growth: major economies

Business optimism: standard deviations from trend



Source: Bloomberg, Rothschild & Co Composite of the forward-looking components of manufacturing surveys from China, Germany, Japan, UK and US loosely weighted by GDP

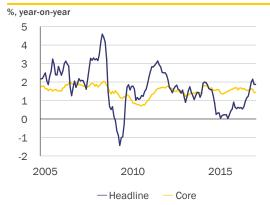
Stocks/bonds - relative return index (%)



— Developed stocks/Government bonds Source: MSCI, Bank of America Merrill Lynch, Bloomberg,

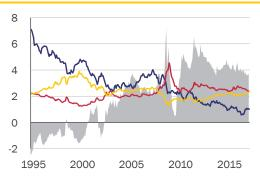
Rothschild & Co

G7 inflation



Source: OECD, Bloomberg, Rothschild & Co

Stocks/bonds - relative valuations



- —Government bonds: redemption yield (%)
- Developed stocks: price/book ratio
- Developed stocks: dividend yield (%)
- Developed stocks: earnings yield bond yield

Source: MSCI, Bank of America Merrill Lynch, Bloomberg, Rothschild & Co

Selected bonds

Current yields, recent local currency returns

	Yield (%)	1 yr (%)	3yr (%)
10-yr US Treasury	2.3	-1.3	10.6
10-yr UK Gilt	1.1	6.3	20.2
10-yr German bund	0.3	2.0	13.7
10-yr Swiss Govt. bond	-0.1	-0.9	8.9
10-yr Japanese Govt. bond	0.0	-0.5	6.7
Global credit: investment grade (USD)	1.6	1.6	11.3
Global credit: high yield (USD)	5.3	12.9	18.7
Emerging (USD)	4.6	8.1	17.6

Source: Bloomberg, Rothschild & Co

Selected exchange rates

Trade-weighted indices, nominal (1980 = 100)				
	Level	1yr (%)	3yr (%)	
US dollar (USD)	334	5.7	25.9	
Euro (EUR)	266	-0.3	-3.1	
Yen (JPY)	481	-0.1	5.2	
Pound sterling (GBP)	103	-8.2	-5.6	
Swiss franc (CHF)	309	1.2	7.6	
Chinese yuan (CNY)	35	-4.4	6.6	

Source: Bloomberg, Rothschild & Co

Selected stock markets

Dividend yields, recent local currency returns (MSCI indices)

	Yield (%)	1yr (%)	3yr (%)
World: all countries	2.4	16.7	28.2
Developed	2.4	16.7	29.1
Emerging	2.4	17.1	20.8
US	1.9	16.8	33.0
Eurozone	3.0	18.0	27.5
UK	4.0	18.5	19.4
Switzerland	3.2	12.2	15.0
Japan	2.0	15.1	35.2

Source: Bloomberg, Rothschild & Co

Commodities and volatility

	Level	1yr (%)	3yr (%)
CRB spot index (1994 = 100)	182	-0.8	-41.3
Brent crude oil (\$/b)	51.7	7.5	-52.2
Gold (\$/oz.)	1,268	0.2	-2.2
Industrial metals (1991 = 100)	227	15.6	-14.8
Implied stock volatility (VIX, %)	10.8	-28.9	-22.5
Implied bond volatility (MOVE, bp)	6.0	-6.9	1.8

Source: Thomson Reuters, Bloomberg, Rothschild & Co

Notes

At Rothschild Private Wealth we offer an objective long-term perspective on investing, structuring and safeguarding assets, to preserve and grow our clients' wealth.

We provide a comprehensive range of services to some of the world's wealthiest and most successful families, entrepreneurs, foundations and charities.

In an environment where short-term thinking often dominates, our longterm perspective sets us apart. We believe preservation first is the right approach to managing wealth.

Brussels

Avenue Louise 166 1050 Brussels Belgium +32 2 627 77 30

Frankfurt

Börsenstraße 2 – 4 60313 – Frankfurt am Main Germany +49 69 299 8840

Geneva

Rue du Commerce 3 1204 Geneva Switzerland +41 22 818 59 00

Guernsey

St. Julian's Court, St Julian's Avenue St. Peter Port Guernsey GY1 3BP Channel Islands +44 1481 705191

Hong Kong

16/F Alexandra House 18 Chater Road Central Hong Kong SAR People's Republic of China +852 2525 5333

London

New Court St Swithin's Lane London EC4N 8AL United Kingdom +44 20 7280 5000

Manchester

82 King Street Manchester M2 4WQ United Kingdom +44 161 827 3800

Milan

Via Agnello 5 20121 Milano Italy +39 02 7244 31

Paris

29 avenue de Messine 75008 Paris France +33 1 40 74 40 74

Singapore

One Raffles Quay North Tower #10-02 1 Raffles Quay #10-02 Singapore 048583 +65 6535 8311

Zurich

Zollikerstrasse 181 8034 Zurich Switzerland +41 44 384 7111

Important information

This document is strictly confidential and produced by Rothschild & Co for information purposes only and for the sole use of the recipient. Save as specifically agreed in writing by Rothschild & Co, this document must not be copied, reproduced, distributed or passed, in whole or part, to any other person. This document does not constitute a personal recommendation or an offer or invitation to buy or sell securities or any other banking or investment product. Nothing in this document constitutes legal, accounting or tax advice.

The value of investments, and the income from them, can go down as well as up, and you may not recover the amount of your original investment. Past performance should not be taken as a guide to future performance. Investing for return involves the acceptance of risk: performance aspirations are not and cannot be guaranteed. Should you change your outlook concerning your investment objectives and/or your risk and return tolerance(s), please contact your client adviser. Where an investment involves exposure to a foreign currency, changes in rates of exchange may cause the value of the investment, and the income from it, to go up or down. Income may be produced at the expense of capital returns. Portfolio returns will be considered on a "total return" basis meaning returns are derived from both capital appreciation or depreciation as reflected in the prices of your portfolio's investments and from income received from them by way of dividends and coupons. Holdings in example or real discretionary portfolios shown herein are detailed for illustrative purposes only and are subject to change without notice. As with the rest of this document, they must not be considered as a solicitation or recommendation for separate investment.

Although the information and data herein are obtained from sources believed to be reliable, no representation or warranty, expressed or implied, is or will be made and, save in the case of fraud, no responsibility or liability is or will be accepted by Rothschild & Co as to or in relation to the fairness, accuracy or completeness of this document or the information forming the basis of this document or for any reliance placed on this document by any person whatsoever. In particular, no representation or warranty is given as to the achievement or

reasonableness of any future projections, targets, estimates or forecasts contained in this document. Furthermore, all opinions and data used in this document are subject to change without prior potice.

This document is distributed in the UK by Rothschild Wealth Management (UK) Limited. Law or other regulation may restrict the distribution of this document in certain jurisdictions. Accordingly, recipients of this document should inform themselves about and observe all applicable legal and regulatory requirements. For the avoidance of doubt, neither this document nor any copy thereof may be sent to or taken into the United States or distributed in the United States or to a US person. References in this document to Rothschild or Rothschild & Co are to any of the various companies in the Rothschilds Continuation Holdings AG Group operating/trading under the name "Rothschild & Co" and not necessarily to any specific Rothschild & Co company. None of the Rothschild & Co companies outside the UK, nor companies within the Rothschild Trust Group are authorised under the UK Financial Services and Markets Act 2000 and accordingly, in the event that services are provided by any of these companies, the protections provided by the UK regulatory system for private customers will not apply, nor will compensation be available under the UK Financial Services Compensation Scheme. If you have any questions on this document, your portfolio or any elements of our services, please contact your client adviser.

The Rothschild & Co Group includes the following wealth management and trust businesses (amongst others): Rothschild Wealth Management (UK) Limited. Registered in England No 4416252. Registered office: New Court, St Swithin's Lane, London, EC4N 8AL. Authorised and regulated by the Financial Conduct Authority. Rothschild Bank International Limited. Registered office: St Julian's Court, St Julian's Avenue, St Peter Port, Guernsey, GY1 3BP. Licensed and regulated by the Guernsey Financial Services Commission for the provision of Banking and Investment Services. Rothschild Bank AG. Registered office: Zollikerstrasse 181, 8034 Zurich, Switzerland. Authorised and regulated by Eidgenössischen Finanzmarktaufsicht FINMA.