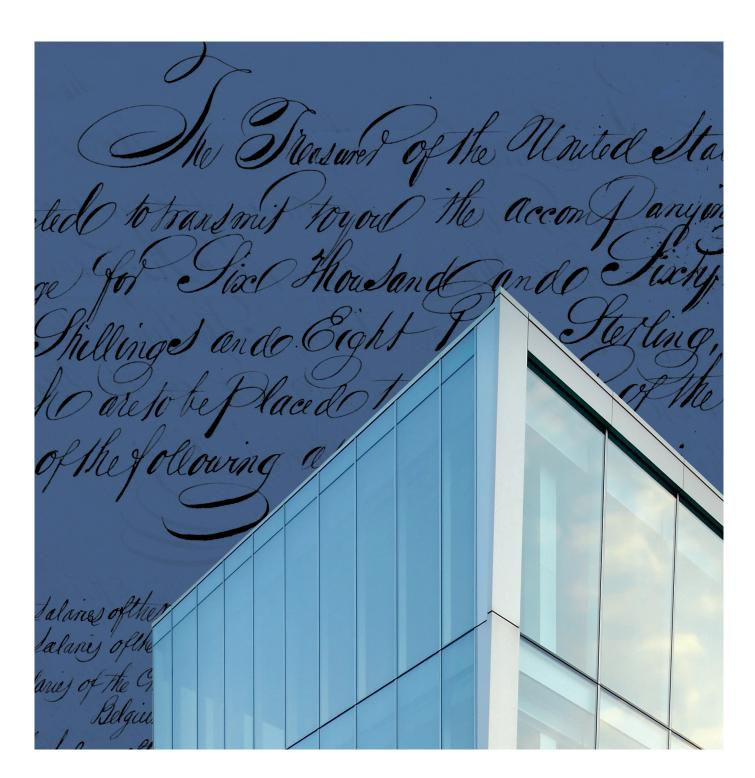
## **Market Perspective**

# \*

#### Noises off | Uncharted waters

Issue 87 | October 2016





## Foreword

In case a mature business cycle, unconventional monetary policy and "secular stagnation" weren't enough, this last month we've been grappling with: "hard" and "soft" Brexits; possible "Quitaly"; nail-biting US election hustings; and retrospective back-seat bank regulation.

The business cycle currently seems almost the least of our worries: growth remains respectable, even using official data. This does mean that US interest rates will eventually head higher, but more importantly it also means that corporate profits will revive after the hit to oil and mining earnings.

And we argue here that in a narrow portfolio context, negative interest rates may not be quite as unsettling as they seem. We worry that policy doesn't need to be this lax – as noted last month, we don't buy "secular stagnation" – but not urgently.

It is more difficult to gauge the off-stage developments.

Notions of a "soft" Brexit may reflect remainers' wishful thinking. That said, we have argued that while the UK economy would do best within the single market, it can survive and eventually thrive outside it too.

An Italian EU exit is possible, but it is surely less likely than the UK's – not least because a "no" vote in the constitutional referendum would work against decisive action of any sort (a sort of EU Catch-22).

We also still think that a shock US election result need not be the financial calamity feared, though investors might prefer not to find out.

The accidentally destabilising intervention by US authorities in European banking is sobering. The immediate risk is containable, but this is a new can of worms (as it were). What price anyone's monetary sovereignty if banking stability can be so directly shaped by another country?

So 2016 continues to pose some of the biggest tests yet for our longstanding muddle-through worldview. But it remains intact nonetheless.

Kun bodre

Kevin Gardiner Global Investment Strategist Rothschild Wealth Management

Cover image: Foreground: Our office at New Court, London Background: A letter to Nathan Mayer Rothschild from the American Treasury Department, 21 November 1834 concerning general business transactions. Courtesy of The Rothschild Archive. © 2016 Rothschild Wealth Management Publication date: October 2016. Values: all data as at 30<sup>th</sup> September 2016. Sources of charts and tables: Rothschild & Co and Bloomberg unless otherwise

stated.

## Noises off

#### Movements offstage may shape investment action

At the risk of tempting fate: there have been few big data surprises in recent weeks, and cyclical uncertainties seem unusually restrained.

Most importantly, in the US, business surveys have rebounded, and trend unemployment claims have hit new post-1973 lows. The trend in private sector cashflow, led by households, is still running in healthily-positive territory (figure 1).

US consumers are thus still a source of liquidity for the wider economy, not a drain on it, and are not yet resorting to aggressive borrowing to finance spending. Even after another long expansion – now into its eighth year – there are still few signs of cyclical excess.

Increasingly, the onus is on the Federal Reserve to explain why it is not raising interest rates rather than why it might do so.

> Headline US inflation is rebounding from low levels as falling oil prices drop out of the calculation (indeed, if OPEC does mute output as agreed in September, headline inflation globally may get an added lift from rising oil prices).

> More importantly, with a tight labour market, and inventories and industrial capacity usage likely

Figure 1: Few signs of US cyclical excesses

Private sector still in financial surplus 12 300 9 250 6 200 150 3 Hib. Кı 0 100 50 -3 -6 0 1996 2000 2004 2008 2012 2016 Private sector financial balance, annualised: % GDP, four quarter rolling average Stocks / 10-year Treasuries:

relative total return index, smoothed

stabilising after their oil sector-related setbacks, core US inflation is slowly firming.

The Federal Reserve's chosen inflation index is (unusually) a deflator, which more quickly reflects shifting patterns of spending and so is likely to lag conventional price indices, but even that is showing signs of nudging towards the targeted 2% (figure 2).

Increasingly, the onus is on the Federal Reserve to explain why it is not raising interest rates rather than why it might do so.

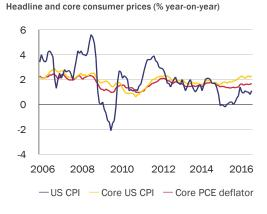
From an investment perspective, the timing of higher US interest rates is likely less important than the context within which they take place.

If they are accompanied, as we expect, by resumed growth in corporate profits – as the hit to the energy sector fades, and other businesses benefit from ongoing consumer-led growth – then equity markets are quite capable of shrugging-off the volatility associated with rising rates.

Cyclical indicators elsewhere also point to trend-like growth continuing. Business surveys in Continental Europe and in the UK have been steady, and even those in China have stabilised in recent months (figure 3).

In the UK in particular, it is now clear that it was sentiment, as we'd guessed, and not tangible spending or orders, that slumped on June 24<sup>th</sup>. This does not mean Brexit will have no impact – see below – only that its onset has been

#### Figure 2: US inflation is edging higher



Source: Datastream, Rothschild & Co

#### Market Perspective | October 2016 | Page 2

exaggerated. For China, it still feels way too early to suggest that the slowdown is over, though we have never been in the "collapse" camp.

Despite continuing respectable growth outside the US, however, the Fed is likely to be the only central bank tightening policy for a while yet. Core inflation has nowhere shown signs of collapsing into outright deflation, but equally there are few signs of acceleration, and as we noted last month, the "secular stagnation" groupthink continues to dominate public debate.

The ECB's current programme of bond purchases is scheduled to end in March, and there is some talk of purchases being tapered beforehand, but there seems little prospect of any meaningful tightening of policy.

The Bank of England has yet to row back from its public worries about the referendum effect, and seems still to be considering further easing after August's rate cut and reintroduction of bond purchases, even as the exchange rate loosens monetary conditions a little further. We suspect a reversal in stance lies ahead, but not soon.

The Bank of Japan's latest monetary innovation is unusual. Targeting a cap on 10-year bond yields at zero is not really a meaningful change when current yields are still negative and they plan to continue with current bond purchases.

To make it so requires all sorts of supporting assumptions about inflation expectations, pending fiscal impulses and the like. We wonder, not for the first time of late, what exactly the question might be which requires such a convoluted answer.

But there is no doubt that the Bank of Japan means to be dovish.

(More significantly, in our view, Japanese national accountants seem to be the latest to

## Figure 3: Cyclical indicators point to trend growth

Selected manufacturing surveys, standard deviations from trend



Source: Datastream, Rothschild & Co

be grappling with the possibility that recent GDP growth may have been understated. Here in the UK a provisional report by Professor Sir Charles Bean reached the same conclusion at the end of last year.

We've long guessed that recent poor productivity data, and perceived "secular stagnation", may partly reflect statistical shortcomings rather than more troubling trends. It has been reported that the Bank of Japan is experimenting with an alternative GDP measure suggesting that 2014's growth may have been understated by more than 3% – the difference between the reported recession (a GDP fall of 0.9%) and healthy expansion. Reassuringly, taxes, employment and corporate cashflow are easier to measure than digital value-added.)

### Leaving the EU in order to limit the free flow of labour likely implies leaving the single market too.

Turning to those off-stage noises:

• Discussion of "hard" and "soft" Brexits is keeping pundits in work and the pound at bay, but we have been taking it for granted that leaving the EU in order to limit the free flow of labour likely implies leaving the single market too. It is easy to overstate the UK's bargaining power: economically, the rest of the EU is much more important to the UK than the UK is to it.

But even a "hard" outcome – the one we've had in mind all along as the likely outcome of a "leave" vote – is unlikely to be a gamechanger. We expect business investment eventually to suffer, and the City to be hit disproportionately, but when the dust settles we also expect the UK to remain one of the more dynamic large European economies. Most tariffs these days are small, the UK's population is growing, and its labour laws and corporate governance are relatively liberal.

 The Italian referendum on constitutional reform is now set for December 4<sup>th</sup>, which gives the government a little more time to try to gain support for it. A "no" vote – which polls suggest is likely – would be a big blow to the government and the status quo generally, and talk of Italy leaving the EU would gather momentum. Italy is a founder member of the EU and the euro, with a large economy and bond market, and its secession would be a much bigger financial shock than that of the UK. But the chain of events needed for it to occur would be long and complex, and ironically would be made more so by an unreformed, cumbersome constitution. An Italian genuinely wishing to leave the EU arguably should vote in favour of it on December 4th – Catch 22 indeed.

- Another non-economic threat to market stability is the continuing absence of a government in Spain. New public spending and tax plans need to be agreed. The economy has been improving more briskly than many thought possible – unemployment has fallen from 27% in early 2013 to 20%, still too high but just 2% or so above its pre-euro trend – but likely budgetary overruns and the risk of EU action could be unsettling.
- Our advice regarding the US election is as set out last month: investors should not rush into changing long-term portfolios in anticipation, or on the news, of a shock result.

We see five buffers against potentially extreme policies. First, Trump may not win. Second, he may not have made his mind up about the detailed policies he'd pursue in office. Third, he will have advisers who may try to change it once he has. Fourth, Congress – even a Republican one – can act as a brake. Finally, there are many moving parts: the economy and markets are not driven slavishly by any one policy, or indeed by government policies overall.

Ongoing growth points most naturally to equity markets as a source of investment return. So too do valuations.

> Trump's bellicose protectionism would be scary, but plans for fiscal expansion might actually give the economy a cyclical boost: meanwhile, the US and global economies are not standing still.

• During the Global Financial Crisis, the Irish government demonstrated that monetary policy can't be separated from banking policy (a point that had been very publicly overlooked by the UK government until then). If your banks are bust, your interest rate policies can't work. So if a systemically-important bank faces a potentially capital-threatening fine, it may compromise your attempts to reflate the economy. And if that fine is levied by a foreign administration, then your monetary sovereignty has arguably been partially illusory.

The case in point currently does not appear life-threatening for the bank concerned: the fine may be negotiated lower, provisions exist, assets can be sold and capital can be raised. But a new source of risk may have arrived, and we can but hope that national governments resist the temptation to make banks the instruments of any protectionist urges.

A final thought: many observers suggest that banking woes would quickly go away if bank capital were made massively bigger. They might, but such cheap (to service) capital may not easily be forthcoming from private owners.

#### Investment conclusions

Despite these added off-stage noises, then, we believe still in a "muddle through" worldview, not "secular stagnation".

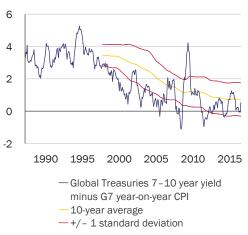
The US-led business cycle is mature, but not especially feeble, and shows few excesses. China has been slowing, not collapsing; Continental Europe has been growing at its typically subdued pace; UK fears of a dramatic Brexit referendum impact look overstated. Meanwhile, inflation is modest: central banks are unlikely to normalise monetary conditions quickly.

From a top-down, or macro, perspective, this is how we think this translates into portfolio advice:

- Ongoing growth points most naturally to equity markets as a source of investment return. So too do valuations.
- Negative bond yields look alarming, but net of current inflation, yields have been lower in the not-so-distant past (figure 4). Nonetheless, returns seem unlikely to preserve investors' real wealth, and long duration bonds can be

#### Figure 4: Bonds: expensive but not a bubble

Developed world government bond yields less current inflation (%)



Source: Bloomberg, Datastream, Rothschild & Co

volatile. Corporate bonds are less unattractive, but still unlikely to deliver real returns.

- Stock prices have risen a long way since the crisis, but so too – predictably – have corporate profits: most valuation ratios are well within historic ranges (figure 5). Recent falls in oil and mining earnings may have run their course, and have boosted the spending power (and earnings potential) of the wider economy.
- We see bonds and cash currently as ballast and insurance against a slower-growing world. As such, they should be held in investors' home currencies: foreign exchange risk makes them more volatile. Global interest rates have in any case largely converged, especially when hedging costs are taken into account.
- Some long-term normalisation of interest rates is likely in most regions, but cyclical outlooks vary. We mostly prefer high quality corporate bonds (credit) to government bonds. We see little attraction currently in emerging market bonds (even those in hard currency), as they have already rallied some way and are not especially inexpensive.
- We think interest rates will rise, and creditworthiness deteriorate, sooner in the US than in Europe. As a result, in US dollar portfolios we are more positive on inflationindexed and short-duration bonds, and less on speculative grade credit. We are wary of UK index-linked gilts given the high valuations at longer maturities.
- Stock prices can continue to trend slowly higher with profits and dividends, and we would be positioned regionally and sectorally for this.
- We remain most positive on the US, Europe ex-UK, and emerging Asia; and least so on the

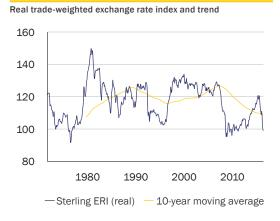
Developed world cyclically-adjusted PE ratio 50x 40x 30x 20x 10x 0x 1980 1985 1990 1995 2000 2005 2010 2015 — Developed market cyclically adjusted PE ratio — 10-year moving average — +/- 1 standard deviation

#### Figure 5: Stock valuations still unremarkable

UK and developed Asia ex-Japan (though even there we prefer stocks to bonds). We think emerging markets may outperform (we held the opposite view until the spring).

- The US market is relatively expensive, and faces higher interest rates, but growth may still not be fully priced in. Mainland European stocks are relatively cheap, even allowing for their slower growth. In emerging Asia, fears of another 1997-type crisis have been overdone, and the region's structural appeal remains intact, even as China slows.
- The UK and developed Asia (ex Japan) face local and sectoral issues that may stop them sharing fully in global growth.
- We prefer a mix of US cyclical and secularlygrowing sectors – technology, banks and energy, for example – to bond-like sectors such as utilities and staples. We have fewer sectoral views in Europe: we still think financial stocks can rebound further after the latest trauma, but this is a highly volatile sector.
- Currency conviction should be low. Apart from sterling – which we think is over-reacting to the Brexit referendum (figure 6), and so has moved up our cyclical currency rankings – the big currencies have been relatively stable of late, despite pundits' bearish (euro, yen and renminbi) and bullish (dollar) predictions.
- Nonetheless, on a one-year view, say, we still rank the dollar high (after sterling): like US stocks, it is not cheap, but it has cyclical appeal. We rank the Swiss franc and renminbi low: their cyclical position is weaker, and valuations (relative to trend) are more stretched. China's loosening/leaking capital controls offset its trade surplus.

#### Figure 6: Sterling is looking inexpensive



Source: Datastream, Rothschild & Co

Source: MSCI, Datastream, Rothschild & Co

## **Uncharted waters**

But not quite as scary as they seem?

Half a dozen central banks are operating negative policy rates, and more than a quarter of developed government bonds have negative yields: these are uncharted waters. Why save or invest in expectation of a negative return? Surely these are the most testing times ever?

In fact, things may not be as alarming as they look; it can make sense to own negative yields; and saving has been tougher in the past.

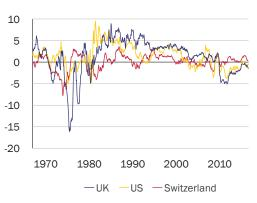
Textbooks say that negative rates can't happen because if they did, savers would immediately switch deposits into banknotes. It is not that simple: safe storage costs something, and paper money is not always liquid.

Interest rates reflect the interaction of millions of savers and borrowers. Willingness to hold liquid assets – which, just to confuse things, are not fixed in supply – is shaped by the business cycle, central banks, and such intangibles as risk appetite and production frontiers.

No model has yet succeeded in tracking them convincingly, nor is one ever likely to.

It feels as if rates should be positive. They always were; and the future is unknowable, and needs to be somehow discounted. But post-war UK rates had ranged from 2% to 17% even before 2008. And it would be a poor imagination that could not picture a collective despondency in which an unknown future is valued more highly than the present, if only temporarily.

#### Figure 7: Negative real rates are not so new



Bank rates less current inflation rates: US, UK, Switzerland (%)

Source: Datastream, Rothschild & Co

So sub-zero yields may not be crazy. And other assets might seem to offer bigger losses.

More importantly, if investors think inflation will be even more negative, expected real returns – which matter most – might actually be positive. And negative real rates are not so new (figure 7).

In the 1970s, UK inflation-adjusted rates were strongly negative (pre-tax). Bank deposits typically lost a quarter of their real value between 1970 and 1978, for example, and savers reacted by saving more of their incomes to make good the damage, hitting growth hard. That was a more testing time than today.

#### Headwinds greatest for bonds

None of this means we like bonds or cash as long-term investments currently: we do not. On our inflation assumptions, likely real yields are negative, not just some nominal ones. And at today's high prices, long-dated bonds in particular are anything but the stable assets they are supposed to be.

This is not about creditworthiness: most bonds will be redeemed at face value. Many are trading above par, so this implies losses, but those losses are built-in to the low redemption yields.

Instead, we worry about mark-to-market volatility. Long-term bond prices are especially sensitive when yields are low. This sensitivity, or "duration", means that (for example) an investor buying the 2026 gilt could face a loss of roughly 9% if long-term interest rate expectations were to rise by a percentage point (which would still leave them historically low).

The price would still return to par, but that could take a long time, and leave investors shaken or even compromised.

Of course, bonds can act as short-term portfolio insurance when they are negatively correlated with stocks. But over time, if interest rates slowly normalise, bonds are even less likely to match inflation than is (stable) cash.

As noted last month, we worry also about the policies keeping nominal rates so low – the mission creep as central banks flirt with "helicopter money" in tackling a "secular stagnation" that may not exist. That said, a re-run of the 1970s' inflationary trauma looks very unlikely.

#### Notes

At Rothschild Private Wealth we offer an objective long-term perspective on investing, structuring and safeguarding assets, to preserve and grow our clients' wealth.

We provide a comprehensive range of services to some of the world's wealthiest and most successful families, entrepreneurs, foundations and charities.

In an environment where short-term thinking often dominates, our longterm perspective sets us apart. We believe preservation-first is the right approach to managing wealth.

Brussels Avenue Louise 166 1050 Brussels Belgium +32 2 627 77 30

Frankfurt Börsenstraße 2 - 4 60313 - Frankfurt am Main Germany +49 69 299 8840

Geneva Rue du Commerce 3 1204 Geneva Switzerland +41 22 818 59 00 Guernsey St. Julian's Court, St Julian's Avenue St. Peter Port Guernsey GY1 3BP Channel Islands +44 1481 705191

Hong Kong 16/F Alexandra House 18 Chater Road Central Hong Kong SAR People's Republic of China +852 2525 5333

London New Court St Swithin's Lane London EC4N 8AL United Kingdom +44 20 7280 5000 Manchester 82 King Street Manchester M2 4WQ United Kingdom +44 161 827 3800

Milan Via Agnello 5 20121 Milano Italy +39 02 7244 31

Paris 29 avenue de Messine 75008 Paris France +33 1 40 74 40 74 Singapore One Raffles Quay North Tower #10-02 1 Raffles Quay #10-02 Singapore 048583 +65 6535 8311

Zurich Zollikerstrasse 181 8034 Zurich Switzerland +41 44 384 7111

#### Important information

This document is strictly confidential and produced by Rothschild & Co for information purposes only and for the sole use of the recipient. Save as specifically agreed in writing by Rothschild & Co, this document must not be copied, reproduced, distributed or passed, in whole or part, to any other person. This document does not constitute a personal recommendation or an offer or invitation to buy or sell securities or any other banking or investment product. Nothing in this document constitutes legal, accounting or tax advice.

The value of investments, and the income from them, can go down as well as up, and you may not recover the amount of your original investment. Past performance should not be taken as a guide to future performance. Investing for return involves the acceptance of risk: performance aspirations are not and cannot be guaranteed. Should you change your outlook concerning your investment objectives and / or your risk and return tolerance(s), please contact your client adviser. Where an investment involves exposure to a foreign currency, changes in rates of exchange may cause the value of the investment, and the income from it, to go up or down. Income may be produced at the expense of capital returns. Portfolio returns will be considered on a "total return" basis meaning returns are derived from both capital appreciation or depreciation as reflected in the prices of your portfolio's investments and from income received from them by way of dividends and coupons. Holdings in example or real discretionary portfolios shown herein are detailed for illustrative purposes only and are subject to change without notice. As with the rest of this document, they must not be considered as a solicitation or recommendation for separate investment.

Although the information and data herein are obtained from sources believed to be reliable, no representation or warranty, expressed or implied, is or will be made and, save in the case of fraud, no responsibility or liability is or will be accepted by Rothschild & Co as to or in relation to the fairness, accuracy or completeness of this document or the information forming the basis of this document or for any reliance placed on this document by any person whatsoever. In particular, no representation or warranty is given as to the achievement or reasonableness of any future projections, targets, estimates or forecasts contained in this document. Furthermore, all opinions and data used in this document are subject to change without prior notice.

This document is distributed in the UK by Rothschild Wealth Management (UK) Limited. Law or other regulation may restrict the distribution of this document in certain jurisdictions. Accordingly, recipients of this document should inform themselves about and observe all applicable legal and regulatory requirements. For the avoidance of doubt, neither this document nor any copy thereof may be sent to or taken into the United States or distributed in the United States or to a US person. References in this document to Rothschild or Rothschild & Co are to any of the various companies in the Rothschilds Continuation Holdings AG Group operating / trading under the name "Rothschild & Co" and not necessarily to any specific Rothschild & Co company. None of the Rothschild & Co companies outside the UK, nor companies within the Rothschild Trust Group are authorised under the UK Financial Services and Markets Act 2000 and accordingly, in the event that services are provided by any of these companies, the protections provided by the UK regulatory system for private customers will not apply, nor will compensation be available under the UK Financial Services Compensation Scheme. If you have any questions on this document, your portfolio or any elements of our services, please contact your client adviser.

The Rothschild & Co Group includes the following wealth management and trust businesses (amongst others): Rothschild Wealth Management (UK) Limited. Registered in England No 4416252. Registered office: New Court, St Swithin's Lane, London, EC4N 8AL. Authorised and regulated by the Financial Conduct Authority. Rothschild Bank International Limited. Registered Office: St Julian's Court, St Julian's Avenue, St Peter Port, Guernsey, GY1 3BP. Licensed and regulated by the Guernsey Financial Services Commission. Rothschild Bank AG. Registered Office: Zollikerstrasse 181, 8034 Zurich, Switzerland. Authorised and regulated by Eidgenössischen Finanzmarktaufsicht FINMA.